

DEVILBISS IN-LINE FLUID STRAINERS FOR LOW PRESSURE MODELS VS-531, VS-532, VS-534 (100 MESH), VS-534-60 (60 MESH), PLH-MF-6-100

DESCRIPTION

These low pressure in-line strainers are designed to be used at the fluid outlet of pumps, pressure tanks, or as a final gun strainer. The final gun strainers are to be used for secondary filtration and attach directly to the fluid inlet fitting of the spray gun.

MODELS AVAILABLE

NOTE

All strainers listed above contain no aluminum wetted parts. They are suitable for use with solvents and coatings using halogenated hydrocarbons.

VS-531 has a MWP (Maximum Working Pressure) of 300 psi. It is designed to be used with any spray gun having a 3/8" NPS(M) standard fluid inlet. VS-531 comes standard with a 100-mesh screen. Weight: 3.5 ozs.

VS-532 has a MWP of 300 psi. It is designed to be permanently mounted to the spray gun fluid inlet and is held in place by a bracket that attaches to the air inlet adapter located at the base of the gun. VS-532 comes standard with a 100mesh screen. Weight: 6 ozs.

VS-534 has a MWP of 300 psi. It is designed to be used as a primary fluid strainer on pressure tanks, fluid pumps, etc., when stainless steel is required. It is generally mounted at the tank or pump fluid outlet valve. VS-534 comes standard with a 100-mesh screen. VS-534-60 comes standard with a 60-mesh screen. Weight: 10 ozs.

PLH-MF-6-100 has a MWP of 250 psi. It is designed to be used with any spray gun having a 3/8" NPS(M) standard fluid inlet. The strainer body is stainless steel and comes with a 100-mesh screen cartridge. Weight: 1.0 oz.

See individual drawing/parts listing.

WETTED PARTS

VS-531: Chrome plated carbon steel, stainless steel, brass.

VS-532: Nickel plated brass, nylon strainer. VS-534: Stainless steel, nylon strainer. PLH-MF-6-100: Stainless steel.

INSTALLATION **VS-534** strainers attach to the fluid outlet valve on pressure tank headers. The fluid hose attaches to male outlet of strainer.

VS-531 and PLH-MF-6-100 strainers attach directly to the spray gun fluid inlet fitting. The fluid hose attaches to male inlet of strainer.

VS-532 strainer attaches to the spray gun body. Remove air hose connection fitting on the gun handle. Insert strainer bracket between the hose connection and air inlet fitting and reinstall the air inlet fitting. Attach the strainer outlet to the gun fluid inlet fitting. The fluid hose attaches to male inlet of strainer.

PREVENTIVE MAINTENANCE

Frequent cleaning of the strainer is necessary to ensure proper filtering and minimum pressure loss. Proceed as follows:

WARNING

Fluid under pressure. Turn off pump and relieve pressure from strainer by opening drain/dump valve if in the line. When there is no drain/dump valve, relieve pressure by triggering gun.

- Remove fluid hose from strainer.
- Disassemble fluid strainer and remove screen. On VS-532 strainer, remove the end cap only; it is not necessary to remove the housing from the gun. Clean with a soft brush (See Accessory Items) and a compatible solvent. Inspect screen; if damaged or if it will not clean, replace screen.

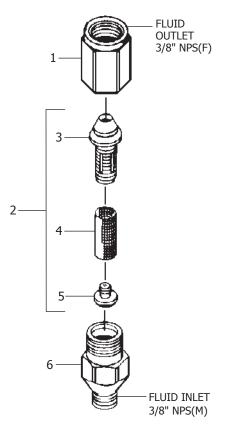
NOTE

Strainers and screens must be kept clean. Dirty strainers and screens will restrict fluid flow and affect the quality of the spray pattern.

NOTE

If plugging of gun fluid tip occurs, use a finer mesh screen in strainer. If strainer screen plugs rapidly, use a coarser mesh screen, if available. When using fiber-filled materials, resins, fiberglass, or filled or similar materials, the screen or entire strainer should be removed.

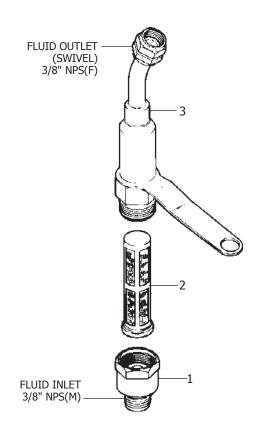
VS-531 GUN MOUNT FLUID STRAINER 300 PSI MWP



REF NO.	REPLACEMENT PART NO.	DESCRIPTION	QTY.
1	_	CAP	1
2	VS-441	STRAINER ASSEMBLY	1
3	_	SCREEN SUPPORT*	1
4	31144-310-K10	SCREEN (100-MESH)*	1
5	33311-126-K5	SCREW*	1
6	_	BASE	1

^{*}PART IS INCLUDED IN VS-441 STRAINER ASSEMBLY

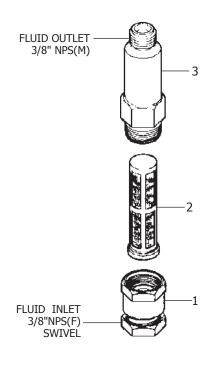
VS-532 GUN MOUNT FLUID STRAINER 300 PSI MWP



REF NO.	REPLACEMENT PART NO.	DESCRIPTION	QTY.
1	_	END CAP	1
2	VS-58-K10	SCREEN (100-MESH)	1
3	_	HOUSING ASSEMBLY	1

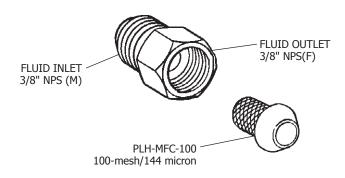
OPTION (SOLD SEPERATELY): VS-58-60 SCREEN (60 MESH)

VS-534 (100 MESH) VS-534-60 (60 MESH) STRAINER FOR PUMPS & TANKS STAINLESS STEEL, 300 PSI MWP



REF NO.	REPLACEMENT PART NO.	DESCRIPTION	QTY.
1	VS-444	CAP ASSEMBLY	1
2	VS-58-K10	SCREEN (100-MESH)	1
	VS-58-60	SCREEN (60-MESH)	1
3	VS-89	HOUSING	1

PLH-MF-6-100 GUN MOUNT FLUID STRAINER STAINLESS STEEL, 250 PSI MWP



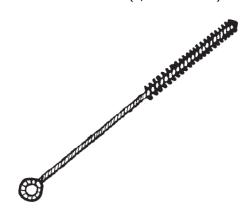
PLH-MFC-100 REPLACEMENT CARTRIDGE STAINLESS STEEL, 100-MESH/144 MICRON



ACCESSORIES

CLEANING BRUSH KITS (NYLON)

42884-214-K5 (3/8" Diameter) 42884-215-K10 (5/8" Diameter)



WARRANTY POLICY

This product is covered by Carlisle Fluid Technologies' materials and workmanship limited warranty. The use of any parts or accessories, from a source other than Carlisle Fluid Technologies, will void all warranties. Failure to reasonably follow any maintenance guidance provided may invalidate any warranty.

For specific warranty information please contact Carlisle Fluid Technologies.

Carlisle Fluid Technologies is a global leader in innovative finishing technologies.

Carlisle Fluid Technologies reserves the right to modify equipment specifications without prior notice.

DeVilbiss®, Ransburg®, ms®, BGK®, and Binks® are registered trademarks of Carlisle Fluid Technologies, Inc.

©2018 Carlisle Fluid Technologies, Inc. All rights reserved.

For technical assistance or to locate an authorized distributor, contact one of our international sales and customer support locations.

Region	Industrial/Automotive	Automotive Refinishing	
Americas	Tel: 1-800-992-4657 Fax: 1-888-246-5732	Tel: 1-800-445-3988 Fax: 1-800-445-6643	
Europe, Africa, Middle East, India	Tel: +44 (0)1202 571 111 Fax: +44 (0)1202 573 488		
China	Tel: +8621-3373 0108 Fax: +8621-3373 0308		
Japan	Tel: +81 45 785 6421 Fax: +81 45 785 6517		
Australia	Tel: +61 (0) 2 8525 7555 Fax: +61 (0) 2 8525 7575		

For the latest information about our products, visit www.carlisleft.com

